Working Paper 2021/13

Analysis of Priorities Mentioned in Minister of Finance Budget speeches Since 2006



Title Working Paper 2021/13 - Analysis of Priorities Mentioned in Minister of Finance

Budget Speeches Since 2006

This paper forms part of the Institute's ReportingNZ and CivicsNZ projects.

Citation Please cite this publication as:

McGuinness Institute (2021). Working Paper 2021/13 – Analysis of Priorities Mentioned in Minister of Finance Budget Speeches Since 2006. [online] Available at: https://www.mcguinnessinstitute.org/publications/working-papers [Accessed

date].

Copyright [®] McGuinness Institute Limited October 2021

ISBN 978-1-990013-70-6 (paperback) ISBN 978-1-990013-71-3 (PDF)

This document is available at www.mcguinnessinstitute.org and may be

reproduced or cited provided the source is acknowledged.

Author McGuinness Institute

Research team includes Wendy McGuinness, Arne Larsen and Lauren Boot

Designers Sophie Wells and Dana King

Editors Johanna Knox

For further McGuinness Institute information Phone (04) 499 8888

Level 1A, 15 Allen Street

PO Box 24222 Wellington 6011 New Zealand

www.mcguinnessinstitute.org

Disclaimer The McGuinness Institute has taken reasonable care in collecting and presenting

the information provided in this publication. However, the Institute makes no representation or endorsement that this resource will be relevant or appropriate for its readers' purposes and does not guarantee the accuracy of the information at any particular time for any particular purpose. The Institute is not liable for any adverse consequences, whether direct or indirect, arising from reliance on the content of this publication. Where this publication contains links to any website or other source, such links are provided solely for information purposes and the Institute is not liable for the content of any such website or other source.

Publishing The McGuinness Institute is grateful for the work of Creative Commons,

which inspired our approach to copyright. Except where otherwise noted, this work is available under a Creative Commons Attribution-NonCommercial-NoDerivatives 4.0 International Licence. To view a copy of this licence visit:

creativecommons.org/licenses/by-nc-nd/4.0

© creative commons

Contents

1.0	Purpose	4					
2.0	Background						
3.0	Methodology						
•••••	3.1 Method	5					
	3.2 Limitations	5					
4.0	Research and analysis						
5.0	Observations						
6.0	Discussion						
Appe	endix 1: List of Budget speeches since 2006	16					
Endn	notes	17					
List o	of Figures						
Figur	e 1: Strategic Instruments in the Public Service	4					
Figur	re 2: Timeline: Government Priorities from May 2006	6					
Figur	re 3: Infographic of Government Priorities from May 2006	10					
Figur	re 4: Frequency of categories mentioned in all Budget speeches [16]	12					
Figure 5: Frequency of categories mentioned in National-led Budget speeches [9]							
Figur	e 6: Frequency of categories mentioned in Labour/Labour-led Budget speeches [7]	14					

1.0 Purpose

The purpose of this research is to add to the conversation on government transparency. The Institute believes it is important to identify and understand which priorities governments choose to drive public policy. It is also important that this information is accessible to the public, enabling New Zealanders to understand and make an assessment of whether governments are delivering on the priorities they set.

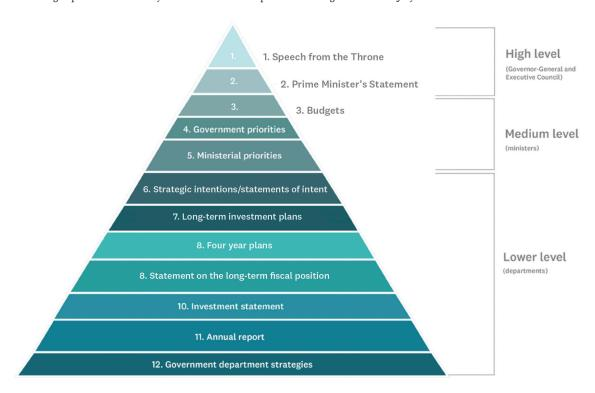
This paper updates the government priorities found in Appendix 2 of Working Paper 2014/02 Analysis of Government Department Strategies between 1 July 1994 and 30 June 2014 – An overview. The current paper updates the list to 2021, based on Budget speeches, and provides an analysis of the trends.

2.0 Background

In December 2014, the McGuinness Institute published Working Paper 2014/02 - Analysis of Government Department Strategies Between 1 July 1994 and 30 June 2014 - An overview. The purpose of this paper was to provide an overview of the 290 government department strategies (GDSs) published between 1 July 1994 and 30 June 2014, and to review the 136 GDSs that were active as at 30 June 2014. The paper contained, among other things, an analysis of the government priorities with respect to the GDSs. The government priorities are announced as part of the Budget speech yearly by the Minister of Finance, and are high-level goals (see Figure 1) that the government is funding and aiming towards achieving. These priorities provide direction to a lot of the lower-level government decisions and strategies, and therefore often affect how decisions are made in the public arena.

Figure 1: Strategic Instruments in the Public Service

Source: Working Paper 2019/04 - Analysis of Government Department Strategies Between 1 July 1994 and 31 December 2018



The government priorities are decided by the Cabinet Priorities Committee (CPC). The CPC considers major strategic issues as determined by the Prime Minister or Cabinet and sets major policy directions as a result. They are responsible for the coordination and delivery of these priorities.³

3.0 Methodology

The reason why this work is undertaken is to better understand the priorities and goals driving a particular Government's public policy agenda.

3.1 Method

Step 1: Prepare a list of government priorities

The Te Tai Ōhanga Treasury Current and past Budgets: Key Budget documents from current and previous Budgets web page was accessed to find the Budget speech for each year. A full list of Budget speeches used for this analysis can be found in Appendix 1. Each Budget speech was then reviewed to find a list of government priorities for that year.

The priorities were often expressed in different ways. For example if the Budget speech referred to 'goals', 'objectives' or 'themes', these were also treated as priorities.

Step 2: Group by category

The second step was to group similar priorities into categories. These were colour-coded for ease of identification, review and later analysis.

3.2 Limitations

A potential limitation of the categorisation process is the subjective element of labelling the categories and sorting priorities into categories. This was minimised by basing the categories on the priorities as stated in the Budget speeches, drawing from the wording used in the speeches.

The data was then analysed, examining whether there was any correlation between different governments and the priorities they set, and whether any trends – including changes in priorities – were identifiable across the past 16 years.

4.0 Research and Analysis

61 priorities were mentioned in 16 Budget speeches analysed. On average, there were three or four priorities per Budget speech.

These were grouped into 11 priority categories: debt/surplus, tax and ACC reform, economy, public services, climate/environment, earthquakes, wellbeing (children and families), wellbeing (physical and mental), Māori/Pasifika/national identity, resilience, and COVID-19.

Figure 2 overleaf sets out the priorities, colour coded by priority category.

Figure 2: Timeline: Government Priorities from May 2006

Adapted from Budget speeches (Treasury, 2006, 2007, 2008, 2009, 2010, 2011, 2012, 2013, 2014, 2015, 2016, 2017, 2018, 2019, 2020, 2021)

Topic categories



Year	Government priorities	Fiscal priorities
2006	1. Economic transformation (p. 20)*	
	2. Deliver a better quality of life for families young and old (p. 27)*	
	3. Supporting the evolution of national identity (p. 30)**	
2007	4. Economic transformation (p. 27)*	
	5. Families – young and old (pp. 19, 30)*	
	6. National identity (pp. 19, 31)*	
2008	7. Economic transformation (p. 32)*	
	8. Support for families (p. 29)**	
	9. National identity (p. 31)*	
	10. Tax cut package (p. 29)*	
2009	11. Support public services (p. 19)*	
	12. Lift productivity and economic performance (p. 19)**	
	13. Keeping debt under control (p. 19)*	
2010	14. Better delivery of public services, to make them better for users of those services and better for taxpayers (p. 20)*	
	15. Lifting the long term performance of the economy (p. 20)*	
	16. Reform of the tax system, to make it fairer, more sustainable and more supporting of economic growth (p. 20)*	
	17. Maintain firm control of the Government's finances, so we can return to budget surpluses and pull back our rising debt (p. 20)*	

^{*} Direct text of Budget speech used.

^{**} Paraphrased text of Budget speech used.

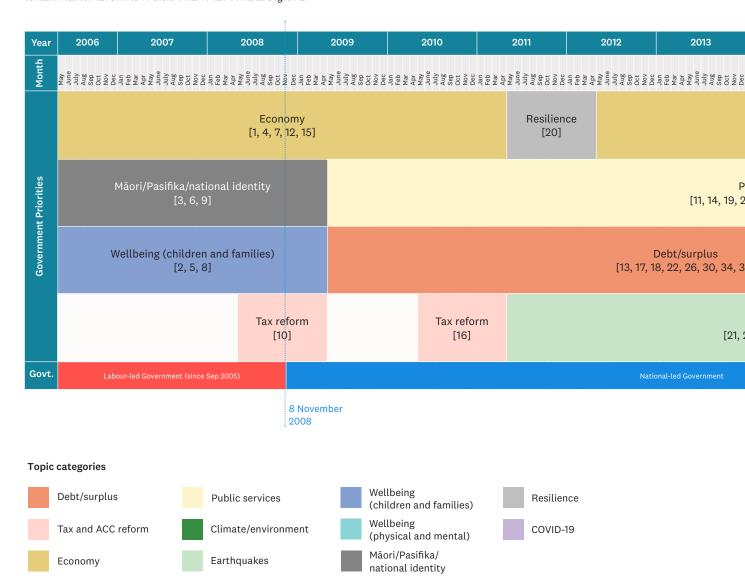
Year	Government priorities	Fiscal priorities
2011	18. Target a lower level of public debt (p. 25)*	
	19. Improving core front-line government services (p. 29)*	
	20. Maintain investment in core public assets (p. 31)*	
	21. Rebuilding Christchurch (p. 24)**	
2012	22. Good fiscal management (p. 1)*	
	23. Building a more productive and competitive economy (pp. 1, 5)*	
	24. Delivering better public services within tight financial constraints (pp. 1, 8)*	
	25. Rebuilding Christchurch (pp. 1, 12)*	
2013	26. Responsibly managing the Government's finances (pp. 3, 4)*	
	27. Building a more productive and competitive economy that supports higher incomes and more jobs (p. 6)**	
	28. Delivering better public services within tight fiscal constraints (pp. 3, 9)*	
	29. Support the rebuilding of Christchurch (pp. 3, 12)*	
2014	30. Responsibly managing the Government's finances (pp. 2, 4)*	
	31. Building a more productive and competitive economy (pp. 2, 6)*	
	32. Delivering better public services (pp. 2, 9)*	
	33. Rebuilding Christchurch (pp. 2, 14)*	
2015	34. Responsibly managing the Government's finances (p. 3)*	Returning to surplus this year and maintaining surpluses in the future
	35. Build a more productive and competitive economy that supports jobs and higher incomes (p. 4)*	 Reducing net debt to 20 per cent of GDP by 2020, including repaying debt in dollar terms in 2017/18 Further reducing ACC levies
	36. Deliver better public services (p. 8)*	 Beginning to reduce income taxes from 2017 Using any further fiscal headroom to reduce debt faster (p. 3)
	37. Supporting the rebuild of Christchurch (p. 13)*	laster (p. 6)

Year	Government priorities	Fiscal priorities					
2016	38. Responsibly managing the Government's finances (p. 3)*	Maintaining rising operating surpluses Reducing net debt to around 20 per cent of GDP in 2020 If economic and fiscal conditions allow, beginning to reduce income taxes					
	39. Build a more productive and competitive economy that supports jobs and higher incomes (p. 4)*						
	40. Delivering better public services (p. 9)*	Using any further fiscal headroom to reduce debt faster (p. 3)					
	41. Christchurch regeneration (p. 14)*						
2017	42. Keep the economy growing (pp. 3, 12)*						
	43. Invest in the public services necessary for a growing country (pp. 5, 12)*						
	44. Social investment (p. 6)*						
	45. Investing in the infrastructure for a growing economy (pp. 7, 12)*						
	46. Resilience (pp. 8, 12)*						
2018	47. Rebuilding core public services (p. 5)*						
	48. Sustainable economic development (p. 9)*						
	49. Building stronger communities (p. 12)*						
	50. Sharing prosperity and measuring success (p. 13)*						
2019	51. Create new frontline services for mental health (pp. 5, 14)*						
	52. Improve child wellbeing (pp. 7, 14)*						
	53. Supporting Māori and Pasifika aspirations (pp. 9, 14)*						
	54. Investing in crucial infrastructure while managing the books responsibly and assessing long-term economic challenges (p. 14)**						
2020	55. Boost critical [core] public services (pp. 2, 10)**						
	56. Fund infrastructure (p. 2)*						
	57. Invest in the second and third stages of our plan to face COVID-19: Recover and Rebuild (p. 2)**						

Year	Government priorities	Fiscal priorities
2021	58. Keep New Zealanders safe from COVID-19 (p. 3, 4)*	
	59. Accelerate our recovery and rebuild (p. 3, 5)*	
	60. Tackling our foundational challenges: housing affordability and child wellbeing (p. 3, 10, 12)**	
	61. Tackling our foundational challenges: climate change (p. 3, 11)**	

Figure 3: Infographic of Government Priorities from May 2006

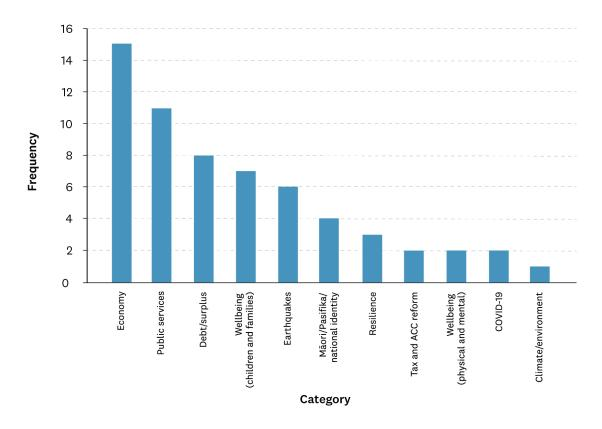
Adapted from Budget speeches (Treasury, 2006, 2007, 2008, 2009, 2010, 2011, 2012, 2013, 2014, 2015, 2016, 2017, 2018, 2019, 2020, 2021 Note: The infographic aims to illustrate the content of Figure 2: Timeline: Government Priorities from May 2006 (above). The square brackets enable the reader to refer back to the detail in Figure 2.



2014	2015	2016	2017		2018		2019		2020	2	2021
Feb. May May July Sep Oct Nov Dec	Jan Mar Apr May June July Sep Oct Nov	Jan Mar May May June July Aug Sep Oct Nov	Jan Feb Mar Apr June July Aug	Sep Oct Dec Jan Mar Apr	May June July Aug Sep Oct Nov Dec	Jan Feb Mar Apr	May July Aug Sep Oct Nov	Jan Feb Mar Apr	May June July Sep Sep	Oct Nov Jan Feb Mar	May June July Aug Sep
Economy [23, 27, 31, 35, 39, 42, 45, 48]						Resilien [54]	ce		Economy [56, 59]		
ıblic services 1, 28, 32, 36, 40 4	3, 47]						Māori/Pasi national ide [53]			services 55]	
8]		Wellbe	ing (children [44, 49,		ımilies)			COVID-19 [57, 58]			
Earthquakes 5, 29, 33, 37, 41]			Re	silience [46]	Wellbeing	g (physi [50,	cal and me 51]	ntal)			
					Labo						
				23 September 2017 17 Octobe 2020			r				

5.0 Observations

Figure 4: Frequency of categories mentioned in all Budget speeches [16]



As noted above, the topics mentioned in Budget speeches were categorised into groups.

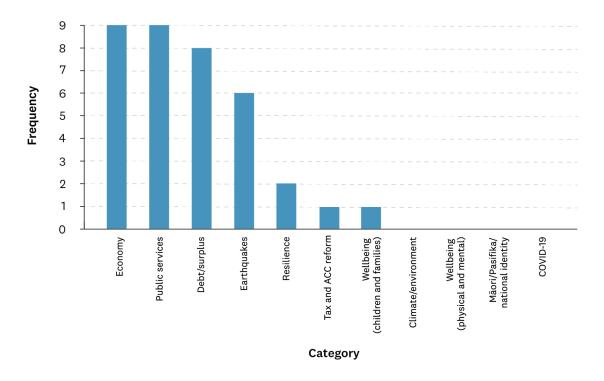
High-level observations

- The most frequently mentioned category since 2006 was the economy. It was mentioned as a priority in 14 of 16 Budget speeches (87.5% of speeches). Note: it was included twice in the 2017 Budget.
- The second most frequent category was public services (mentioned 11 times 68.75% of Budgets). This was followed by debt/surplus (mentioned eight times 50% of Budgets), and wellbeing (children and families)(seven times 43.75% of Budgets).
- The newest government priority category was climate/environment (mentioned once 6.25% of Budgets). The climate/environment category featured for the first time in 2021 as 'tackling our foundational challenges: climate change'.⁵
- COVID-19 featured twice (2020 and 2021).

Government-specific observations

National-led government priorities

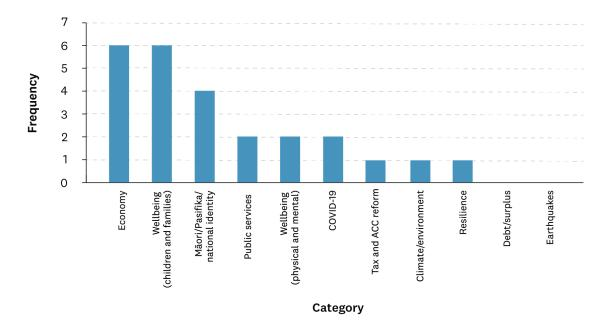
Figure 5: Frequency of categories mentioned in National-led Budget speeches [9]



There have been nine Budgets delivered by National-led governments during the period 2006-21:67

- Public services was a priority in nine Budget speeches, 100% of all National Budgets.
- Economy was a priority in eight Budget speeches (88.88%). Note: it featured twice in 2017.
- Debt/surplus was a priority in eight Budget speeches (88.88%).
- Earthquakes, specifically relating to the Christchurch rebuild, was a priority in six Budget speeches (66.66%).

Figure 6: Frequency of categories mentioned in Labour/Labour-led Budget speeches [7]



There have been seven Budgets delivered by Labour/Labour-led governments during the period 2006–21:8,9

- Economy was a priority in six Budget speeches (85.68%).
- Wellbeing (children and families) was a priority in six Budget speeches (85.68%).
- Māori/Pasifika/national identity was a priority in four Budget speeches (57.12%).
- Public services was a priority in two Budget speeches (28.57%).
- Wellbeing (physical and mental) was a priority in two Budget speeches (28.56%).
- COVID-19 was a priority in two Budget speeches (28.56%).

6.0 Discussion

An analysis of Budget speeches should enable New Zealanders to learn more about what priorities are driving government activity (the trajectory) and how tensions have been prioritised/funded in the short term compared with long-term priorities (i.e., intra-generational versus inter-generational issues).

Analysis of the priorities in the Budget speeches highlights three key points:

1. Unique responses to emergencies

The priorities reflect specific local and national emergencies faced by governments of the day. For example rebuilding after the Christchurch earthquake and, more recently, responding to COVID-19.

2. Common priorities throughout time and across political parties

As might be expected, priorities tend to change due to a change in political party. However there were areas of continuity:

- The economy and public services have featured fairly consistently as priorities across the last 16 years.
- Wellbeing was first mentioned in early 2017 and continues to be mentioned today.
- 3. Differences over time
- A: Wellbeing mentioned increasingly often.
- Wellbeing (children and families) was mentioned as a priority in the 2017, 2018, 2019, and 2021 Budget speeches.
- Wellbeing (physical and mental) was mentioned as a priority for the first time in the 2018 and 2019 Budget speeches.
- B: Climate change was mentioned for the first time in 2021.
- Given the climate crisis the world faces it would be expected that climate change will continue to be a government priority in future Budget speeches.
- C: Tax reform has not been mentioned since early 2010.
- D: Earthquakes and debt/surplus have not been mentioned since early 2016.

To conclude, Budget speeches were not always clear or concise. It would be useful if Ministers of Finance wrote for the reader: making it clear what the government's priorities are in the next twelve months.

Appendix 1: List of Budget speeches

- Te Tai Ōhanga Treasury, 2006 (18 May 2006). Budget Speech. Retrieved 13 April 2021 from https://www.treasury.govt.nz/sites/default/files/2007-11/spch06.pdf
- Te Tai Ōhanga Treasury, 2007 (17 May 2007). Budget Speech. Retrieved 13 April 2021 from https://www.treasury.govt.nz/sites/default/files/2007-10/spch07.pdf
- Te Tai Ōhanga Treasury, 2008 (21 May 2008). Budget Speech. Retrieved 27 April 2021 from https://www.treasury.govt.nz/sites/default/files/2008-05/b08-speech.pdf
- Te Tai Ōhanga Treasury, 2009 (28 May 2009). Budget Speech. Retrieved 13 April 2021 from https://www.treasury.govt.nz/sites/default/files/2009-05/b09-speech.pdf
- Te Tai Ōhanga Treasury, 2010 (20 May 2010). Budget Speech. Retrieved 27 April 2021 from https://www.treasury.govt.nz/sites/default/files/2010-05/b10-spch.pdf
- Te Tai Ōhanga Treasury, 2011 (19 May 2011). Budget Speech. Retrieved 13 April 2021 from https://www.treasury.govt.nz/sites/default/files/2011-05/b11-spch.pdf
- Te Tai Ōhanga Treasury, 2012 (24 May 2012). Budget Speech. Retrieved 13 April 21 from https://www.treasury.govt.nz/sites/default/files/2012-05/b12-spch.pdf
- Te Tai Ōhanga Treasury, 2013 (16 May 2013). Budget Speech. Retrieved 13 April 2021 from https://www.treasury.govt.nz/sites/default/files/2018-03/b13-speech.pdf
- Te Tai Ōhanga Treasury, 2014 (15 May 2014). Budget Speech. Retrieved 13 April 2021 from https://www.treasury.govt.nz/sites/default/files/2018-03/b14-speech.pdf
- Te Tai Ōhanga Treasury, 2015 (21 May 2015). Budget Speech. Retrieved 13 April 2021 from https://www.treasury.govt.nz/sites/default/files/2018-03/b15-speech.pdf
- Te Tai Ōhanga Treasury, 2016 (26 May 2016). Budget Speech. Retrieved 13 April 2021 from https://www.treasury.govt.nz/sites/default/files/2018-03/b16-speech.pdf
- Te Tai Ōhanga Treasury, 2017 (25 May 2017). Budget Speech. Retrieved 27 April 2021 from https://www.treasury.govt.nz/sites/default/files/2017-05/b17-speech.pdf
- Te Tai Ōhanga Treasury, 2018 (17 May 2018). Budget Speech. Retrieved 27 April 2021 from https://www.treasury.govt.nz/sites/default/files/2018-05/b18-speech.pdf
- Te Tai Ōhanga Treasury, 2019 (30 May 2019) Budget speech. Retrieved 27 April 2021 from https://www.treasury.govt.nz/sites/default/files/2019-06/b19-speech.pdf
- Te Tai Ōhanga Treasury, 2020 (14 May 2020). Budget Speech. Retrieved 13 April 2021 from https://www.treasury.govt.nz/sites/default/files/2020-05/b20-speech.pdf
- Te Tai Ōhanga Treasury, 2021 (20 May 2021). Budget Speech. Retrieved 17 September 2021 from https://www.treasury.govt.nz/sites/default/files/2021-05/b21-speech.pdf

Endnotes

- See McGuinness Institute. (18 December 2014). Working Paper 2014/02 Analysis of Government Department Strategies Between 1 July 1994 and 30 June 2014 An overview. Retrieved 13 April 2021 from https://www.mcguinnessinstitute.org/publications/working-papers
- 2 See endnote 1.
- 3 See Department of the Prime Minister and Cabinet (DPMC). (n.d.). (CPC) Cabinet Priorities Committee. Retrieved 29 April 2021 from https://dpmc.govt.nz/cabinet-committees/cpc-cabinet-priorities-committee
- 4 See Te Tai Ōhanga Treasury. (n.d.). Current and past Budgets: Key Budget documents from current and previous Budgets. Retrieved 17 September 2021 from https://www.treasury.govt.nz/publications/ budgets/current-and-past-budgets
- 5 See priority 61 in Figure 2: Timeline: Government Priorities from May 2006.
- The National-led governments during this period were: November 2008–December 2011, December 2011–October 2014, October 2014–December 2016; see New Zealand Parliament Pāremata Aotearoa. (n.d.) Governments in New Zealand since 1856. Retrieved 20 September 2021 from https://www.parliament.nz/en/visit-and-learn/mps-and-parliaments-1854-onwards/governments-in-new-zealand-since-1856/
- These were the Budgets for 2009, 2010, 2011, 2012, 2013, 2014, 2015, 2016 (Hon Bill English, Minister of Finance), and 2017 (Hon Steven Joyce, Minister of Finance); see Te Tai Ōhanga Treasury. (n.d.).

 Current and past Budgets: Key Budget documents from current and previous Budgets. Retrieved 17

 September 2021 from https://www.treasury.govt.nz/publications/budgets/current-and-past-budgets
- The Labour-led governments during this period were: October 2005–November 2008, October 2017–November 2020, November 2020; see New Zealand Parliament Pāremata Aotearoa. (n.d.)

 Governments in New Zealand since 1856. Retrieved 20 September 2021 from https://www.parliaments.nz/en/visit-and-learn/mps-and-parliaments-1854-onwards/governments-in-new-zealand-since-1856/
- These were the Budgets for 2006, 2007, 2008 (Hon Dr Michael Cullen, Minister of Finance), 2018, 2019, 2020, 2021 (Hon Grant Robertson, Minister of Finance); see Te Tai Ōhanga Treasury. (n.d.). Current and past Budgets: Key Budget documents from current and previous Budgets. Retrieved 17 September 2021 from https://www.treasury.govt.nz/publications/budgets/current-and-past-budgets

